

MAXIMUM EFFICIENCY. POWERFUL PERFORMANCE. SMART CONTROL.

SUPER HIGH EFFICIENCY GAS WATER HEATERS





Rheem[®] Maximus[™] with LeakSense and Maximus[™] Heavy **Duty with LeakSense** were designed to give homeowners water heater that installs as easily as a standard product.



FEATURE	MAXIMUS WITH LEAKSENSE	MAXIMUS HEAVY DUTY	COMPETITOR 1	COMPETITOR 2
LeakGuard™ Auto Shut-Off Valve¹ Ready	1	1	X	X
LeakSense™ Integrated Leak Detection System	√	√	Х	X
Integrated Monitoring With Wi-Fi Mobile App	✓	✓	X	X
Full-Color LCD Monitoring Display	1	1	X	X
Air Handler Certified	1	1	X	X
Built-in Condensate Neautralizer	1	1	X	Х
Flexible Venting	1	1	1	✓

MAXIMUM EFFICIENCY

ENERGY STAR® certified and up to 0.90 UEF reduces energy usage and carbon footprint by up to 36%1

POWERFUL PERFORMANCE

Fast recovery heats water up to 2X faster than a standard gas tank², enough for up to nine simultaneous showers4

SMART CONTROL

Built-in EcoNet® Wi-Fi Technology allows homeowners to control and optimize their water heater experience from a mobile device⁵

SMART PROTECTION

LeakSense™ Leak Detection System detects any water leak—large or small, internal or external⁶



Rheem® Maximus™ was designed with a powerful, yet efficient burner that helps it outperform, so there's no need to choose between sustainability goals and enjoying hot water.





FEATURE	MAXIMUS PLUS	COMPETITOR 1	COMPETITOR 2
High Altitude (Up to 10,000 feet)	1	X	X
Error Code Diagnostics	1	1	Х
ULN Models as low as 10 ng/j	1	X	X
Installation Verification	1	X	X
Air Handler Certified	1	X	X
Built-in Condensate Neautralizer	1	X	X
Flexible Venting	1	1	1
100% Serviceable From the Front	1	×	X

MAXIMUM EFFICIENCY

ENERGY STAR® certified and up to 0.90 UEF for carbon footprint reduction with up to a 36%¹ reduction in energy use

POWERFUL PERFORMANCE

Provides up to 25% more hot water than a standard gas tank⁷ so you'll never worry about running out of hot water while you shower, do the dishes and wash the laundry



Maximum Efficiency

As the most efficient water heater in its class, Maximus™ is ENERGY STAR® certified and helps deliver up to \$1,100+ in energy cost savings over 12 years.8 And it may save even more with available tax credits or local utility rebates.

Earth-Friendly Design

Maximus was designed with a powerful, yet efficient burner that helps it outperform, so there's no need to choose between sustainability goals and enjoying hot water. It helps homeowners reduce their carbon footprint and energy use by up to 36%1 and reduce their NOx emissions up to 75%.9

This product meets a stringent set of our internally defined sustainability standards

Save Water with Recirculation

Pair with a recirculation pump (sold separately) to save over 12,000 gallons of water from being wasted down the drain each year.¹⁰ (premium models)

Space Heating Ready

Side water connections built-in for use with a space heating, hydronic air handler-no need for a second tank or a furnace.



This Product Demonstrates a BRAND BEST Level of CO₂ Reduction*

*As compared to our baseline product



Smart Control

PREMIUM MODELS

Wi-Fi Monitoring

With integrated Wi-Fi and the EcoNet® App, homeowners can enjoy complete control—like adjusting water temperature and setting Vacation / Away or MaxMode™— and know when their water heater needs service. It's all possible with the Rheem® Maximus™ Water Heater.

Hot Water Availability Indicator

Know how much hot water is available before jumping into the shower.

Scheduling

Program the water heater to match household needs throughout the day.

Mobile Alerts

Receive immediate notifications of leaks and service needs through the EcoNet App⁵.

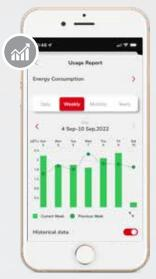




Madinus Booket 120° Community Booket

Total Control

Check hot water availability, adjust the temperature or turn on a recirculation pump accessory.



Energy Usage Tracking

View weekly, monthly and yearly energy usage reports to better manage consumption⁵.

NOTE: EcoNet App subject to change without notice.

Smart Protection

PREMIUM MODELS

Leak Detection

Maximus was designed with homeowner comfort and safety in mind. It features LeakSense[™] leak detection system that detects any leak—large or small, internal or external—in less than 15 seconds⁶ and alerts the homeowner through the EcoNet App and on-unit display.

Add Leak Prevention

When you add a LeakGuard[™] Auto Water Shut-off Valve Kit (Part SP21172), Maximus can stop leaks before they become a problem. LeakGuard protects your homeowners' belongings by limiting leaks to no more than 20 ounces¹¹.



Powerful Performance

With an efficient yet powerful burner, a 50-gallon Maximus[™] produces up to 2.5X the hot water of a standard tank. So homeowners will never worry about running out of hot water while they do the dishes, wash the laundry or even run continuous back-to-back showers.

MaxMode™

Gives the water heater the boost it needs to keep up when demand is high, producing up to 15% more hot water.¹² So even with housequests, homeowners are covered.

Hot Water Performance

Gallons of hot water produced per hour, starting with a full tank.

STANDARD FHR


MAXMODE DELIVERY

Enjoy More Hot Water With MAXIMUS

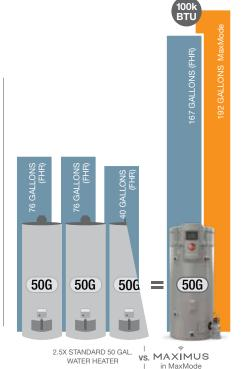
In MaxMode, Maximus provides up to 15% more Hot Water

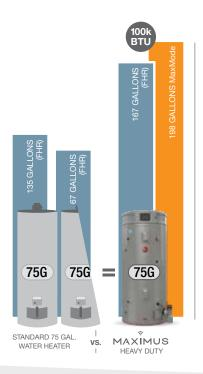


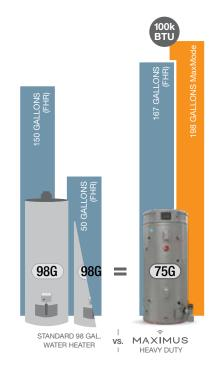
STANDARD 75 GAL. vs. MAXIMUS WATER HEATER



STANDARD 100 GAL. vs. MAXIMUS







Fast Recovery

Replenishes hot water up to 2X faster than a standard gas tank to provide continuous hot water, up to 3.8 Gallons Per Minute¹³, so you can take as many showers back-to-back as you need. With the tank capacity added to the fast recovery, Maximus is capable of providing hot water for up to nine simultaneous showers.*

CONTINUOUS HOT WATER FROM MAXIMUS

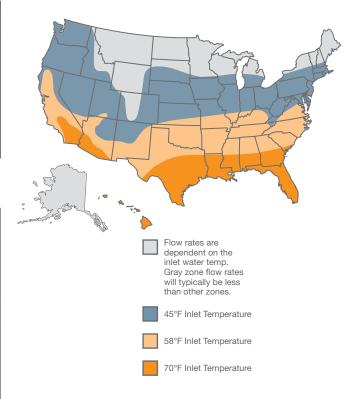
	Inlet Temperature 45°	Inlet Temperature 58°	Inlet Temperature 70°
Models:	Approximate Usage	Approximate Usage	Approximate Usage
40G-50K	ب	<u>a.</u>	Ð-
50G-50K	ļ.		J.
50K-76K	<u> 구</u>		₩.
50G-100K		₩ 3-	₩ 1 -
75G-100K		÷ 쇼	₩ 3-

Total simultaneous hot water flow for a continuous duration.

TOTAL # OF SHOWERS 120°F SET-POINT 2 GPM SHOWER												
Models:	Inlet Temperature 45°	Inlet Temperature 58°	Inlet Temperature 70°									
40G-50K	####	#.#.#.	### #									
50G-50K	₩₩₽	####	#### 									
50K-76K	₩₩₽	####	***									
50G-100K	***	####	######									
75G-100K	****	****	***									

то	TOTAL # OF SHOWERS 140°F SET-POINT 2 GPM SHOWER												
Models:	Inlet Temperature 45°	Inlet Temperature 58°	Inlet Temperature 70°										
40G-50K	####	####	#### ±										
50G-50K	####	#### T	~~~~										
50K-76K	#### T	***	***										
50G-100K	***	#####	***										
75G-100K	######	****	****										

Total simultaneous hot water flow for an 8 minute duration.



USAGE KEY




Inlet Temperature:

The temperature of cold water before it enters your water heater.

Approximate Usage:

Shower temperature of 105°F. Flow rates vary depending on temperature of incoming cold water and water heater set temperature.





Built to be better for the Homeowner—and You


Maximus Product Features

Not only did we make it easy to install and service, but we also made it powerful, smart and dependable. So when you're looking for a gas water heater for your homeowners, why look for the best when you can install the greatest?

Maximus[™] with LeakSense[™]

Premium Model

- 40 and 50-Gallon Capacities
- 50K 100K BTU/h
- Super High Efficiency Up to .90 UEF
- Advanced Controls and Start-up Verification
- Touchscreen LCD Display with System Health Alerts
- Integrated EcoNet® Smart Wi-Fi Monitoring Technology
- Side Water Connections for Space Heating
- Built-in Condensate Neutralizer
- LeakSense[™] Built-in 360° Leak Detection System
 - MaxMode[™] for up to 15% More Hot Water on Demand
 - 12-Year Warranty



Maximus[™] Heavy Duty

Premium Model

- 75-Gallon Capacity
- 100K BTU/h
- Super High Efficiency Up to .88 UEF
- Advanced Controls and Start-up Verification
- 2 Touchscreen LCD Display with System Health Alerts
- Integrated EcoNet® Smart Wi-Fi Monitoring
 Technology
- 4 Side Water Connections for Space Heating
- Built-in Condensate Neutralizer
- 6 LeakSense™ Built-in 360° Leak Detection System
 - MaxMode[™] for up to 15% More Hot Water on Demand
 - 12-Year Warranty

Maximus™

Plus Model

- 40 and 50-Gallon Capacities
- 50K BTU/h
- Super High Efficiency Up to .90 UEF
- Start-up Verification
- LCD Display with Integrated Diagnostics
- Side Water Connections for Space Heating
- Built-in Condensate Neutralizer
 - 8-Year Warranty

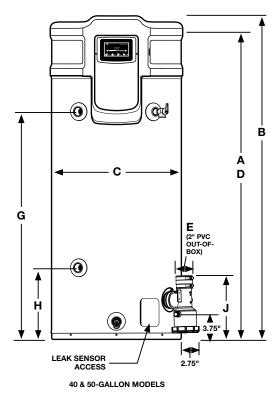


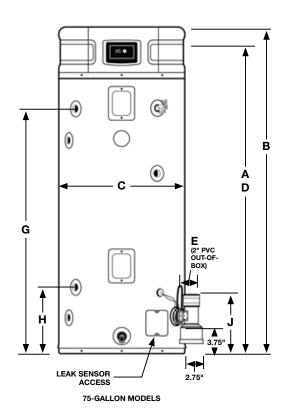
Maximus[™] with LeakSense[™] / Maximus[™] Heavy Duty with LeakSense[™]

Specifications

DESCRIPTION FEATURES												ROUGHING IN DIMENSIONS (SHOWN IN INCHES)											ENERGY INFO.
T Y P	NOMINAL GALLON	RATED GALLON	MODEL	GAS I IN TH BT		RECC IN G 90° F		RAT	T HR. TING LONS)	MAXN DELI (GALL	VERY	HEIGHT TO INTAKE	OVERALL UNIT HEIGHT	DIAM.	HT. TO GAS CONN.	VENT SIZE	WATER CONN. CENTER	HT. TO SIDE TAP HOT	HT. TO SIDE TAP COLD	HT. TO	WATER CONN.	SHIP WT.	UNIFORM ENERGY FACTOR
E	CAP.	CAP.	NUMBER	NAT.	LP	NAT.	LP	NAT.	LP	NAT.	LP	Α	В	С	D	E	F	G	Н	J	SIZE	(LBS)	(UEF)
Tall	40	40	PROP G40-50U RH HE EC3	50	-	64	-	88	-	101	-	54-1/4	54-1/2	21-3/4	50-1/4	2", 3", 4", 2" or 3" Flex	8	38	12	10	3/4	221	0.90
Tall	40	40	PROP G40-50P RH HE EC3	-	50	-	64	-	88	-	101	54-1/4	54-1/2	21-3/4	50-1/4	2", 3", 4", 2" or 3" Flex	8	38	12	10	3/4	221	0.90
Tall	50	50	PROP G50-50U RH HE EC3	50	-	64	-	95	-	109	-	64-1/4	65-1/2	21-3/4	61	2", 3", 4", 2" or 3" Flex	8	48	12	10	3/4	247	0.88
Tall	50	50	PROP G50-50P RH HE EC3	-	50	-	64	-	95	-	109	64-1/4	65-1/2	21-3/4	61	2", 3", 4", 2" or 3" Flex	8	48	12	10	3/4	247	0.88
Tall	50	50	PROP G50-76U RH HE EC3	76	-	97	-	136	-	156	-	64-1/4	65-1/2	21-3/4	61	2", 3", 4", 2" or 3" Flex	8	48	12	10	3/4	256	0.89
Tall	50	50	PROP G50-76P RH HE EC3	-	76	-	97	-	136	-	156	64-1/4	65-1/2	21-3/4	61	2", 3", 4", 2" or 3" Flex	8	48	12	10	3/4	256	0.89
Tall	50	50	PROP G50-100U RH HE EC3	100	-	128	-	167	-	192	-	64-1/4	65-1/2	21-3/4	61	2", 3", 4", 2" or 3" Flex	8	48	12	10	3/4	256	0.89
Tall	50	50	PROP G50-100P RH HE EC3	-	100	-	128	-	167	-	192	64-1/4	65-1/2	21-3/4	61	2", 3", 4", 2" or 3" Flex	8	48	12	10	3/4	256	0.89
Tall	75	75	PROPG75-100U RH HE EC3	100	-	129	-	167	-	198	-	62-5/8	64-1/2	26-1/4	60-1/8	2", 3", 4", 2" or 3" Flex	12	47	12	9	3/4	332	0.88
Tall	75	75	PROPG75-100P RH HE EC3	-	100	-	129	-	167	-	198	62-5/8	64-1/2	26-1/4	60-1/8	2", 3", 4", 2" or 3" Flex	12	47	12	9	3/4	332	0.88

Uniform Energy Factor and rated gallon capacity based on Department of Energy (DOE) requirements. All units have integrated Wi-Fi control board.



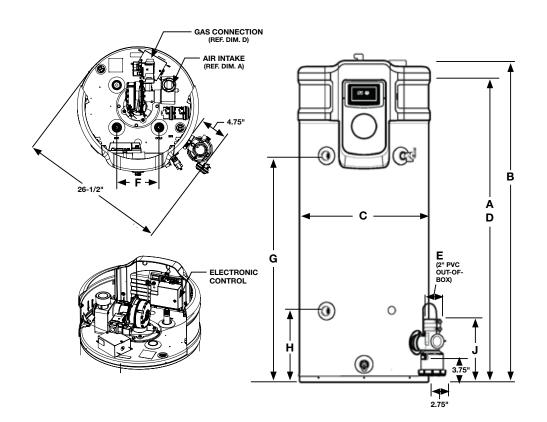


Maximus™

Specifications

		FEATURES						ROUGHING IN DIMENSIONS (SHOWN IN INCHES)										ENERGY INFO.			
T Y	NOMINAL GALLON	RATED GALLON	MODEL	GAS I IN TH BTI		IN G	COVERY FIRST HR G.P.H. RATING F RISE (GALLONS		TING	HEIGHT TO INTAKE	OVERALL UNIT HEIGHT	DIAM.	HT. TO GAS CONN.	VENT	WATER CONN. CENTER	SIDE TAP	HT. TO SIDE TAP COLD	HT. TO	WATER CONN.	SHIP WT.	UNIFORM ENERGY FACTOR
E	CAP.	CAP.	NUMBER	NAT.	LP	NAT.	LP	NAT.	LP	A	В	C	D D	E	F	G	Н	J	SIZE	(LBS)	(UEF)
Short	40	40	PRO+G40-50U RH HE EC1	50	-	64	-	88	-	54-1/4	54-1/2	21-3/4	50-1/4	2", 3", 4", 2" or 3" Flex	8	38	12	10	3/4	221	0.90
Short	40	40	PRO+G40-50P RH HE EC1 (H)	-	50	-	64	-	88	54-1/4	54-1/2	21-3/4	50-1/4	2", 3", 4", 2" or 3" Flex	8	38	12	10	3/4	221	0.90
Tall	50	50	PRO+G50-50U RH HE EC1	50	-	64	-	95	-	64-1/4	65-1/2	21-3/4	61	2", 3", 4", 2" or 3" Flex	8	48	12	10	3/4	247	0.88
Tall	50	50	PRO+G50-50P RH HE EC1 (H)	-	50	-	64	-	95	64-1/4	65-1/2	21-3/4	61	2", 3", 4", 2" or 3" Flex	8	48	12	10	3/4	247	0.88

Uniform Energy Factor and rated gallon capacity based on Department of Energy (DOE) requirements.
(H) denotes model is available in high-altitude version. High-altitude versions are required for LP installations at 2000-7800 ft. To order a high-altitude model, add H and the end of the base model number.





Why Maximus?

Rheem[®] Maximus[™] is what you've been waiting for. Now you can give more homeowners the continuous hot water they want without the costs typically required, from a tank that installs no different than the many you've installed before. Because Maximus was designed by plumbers and perfected by Rheem engineering, it's a win-win solution that makes you come out looking like a hero.



Advanced Diagnostics

View detailed diagnostics, alerts and alarm codes while at the water heater to expedite service.



Start Up Verification

Be 100% sure your customer is up and running before you leave the job to prevent callbacks.



Leak Sensor Channel

Leak sensor replacement is easy by opening the thermostat panel and snaking the new leak sensor down the channel—360° protection, all from the front of the tank.



Perfect for Replacement

Easy replacement with the same dimensions as a standard gas water heater.



0" Clearance on Sides

Fits in a closet and is fully serviceable from the front.



Contact Info in the App

If anything ever goes wrong, your contact info in the EcoNet® App gives homeowners an easy way to reach and share codes with you for repeat business and simpler service calls.



LEARN MORE Rheem.com/Maximus

CONTACT US

Customer Service, Warranty and Parts: 800.621.5622

Technical Service: 800.HEATER3 (800.432.8373)

EcoNet® Support: 800.255.2388

Plumber Support Group: 866.339.2388



"Comparison of a 40 and 50-gallon Maximus" to a standard atmospheric gas tank of like capacity with minimum efficiency. "Recovery comparison of Maximus to atmospheric and PV/conventional vent gas tanks." Comparison of the MaxMode fellowery of a 50-gallon Rheem® Maximus to first hour rating of a standard 50-gallon gas water heater. "Reased on 2 GPM shower flow of hot water at 70° Find twelf remperature and 140° F tank water set point temperature. "Wi-Fi broadband connection and EcoNet® App required; connection between water heater and app are dependent on external factors beyond Rheem's control. "Water leaks from the heater only, as tested across scenarios including a minimum of 5.5mL/hr volume leak rate, using most common installation scenarios. Time starts when leak begins and ends when sensor alarm is triggered. "Ban-L'hr volume leak rate, using most common Rheem® Maximus" to a standard 50-gallon gas water heater. "Based on AOC (annual operating cost) comparison of 40 and 50-gallon Rheem Maximus Gas Water Heaters to standard gas water heater heater. "Based on AOC (annual operating cost) comparison of 40 and 50-gallon Rheem Maximus Gas Water Heaters to standard gas water heaters of like capacity with minimum efficiency. "Comparison of Maximus to a standard atmospheric gas water heater, not to exceed 75,000 BTUs." "Applies to models with a recirculation pump installed only. Recirculation pump sold separately. Claim based on recirculation pump that runs 24/7 with no controls or smart features, for a period of one year. "Applies to models with auto shut-off valve installed only. Testing under a vacuum look using 50-gallon tank, no expansion tank, average tank persesure of 40 psi, assuming additional faucets are opened. "Comparison of Maximus' delivery in normal mode to Maximus' first hour rating in MaxMode". "GPM varies by model and inlet water and tank water set point temperature.

*Apple and the Apple logo are trademarks of Apple Inc., registered in the U.S. and other countries. App Store is a service mark of Apple Inc., registered in the U.S. and other countries. Google Play and the Google Play logo are trademarks of Google LLC.

