

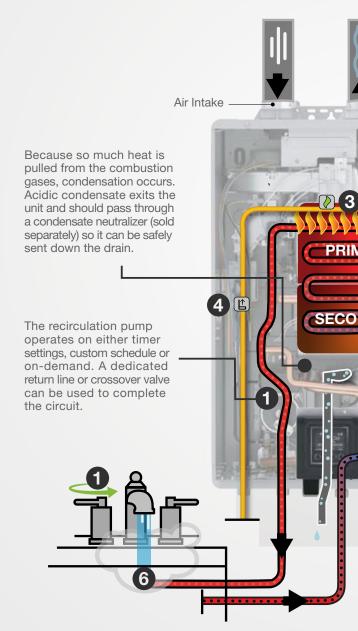


# **DELIVERING MORE** OF WHAT YOU WANT

Now, it's easier than ever to give homeowners an advanced, continuous hot water solution with the new Rheem<sup>®</sup> IKONIC<sup>™</sup> Super High Efficiency Condensing Tankless Water Heaters with Recirculation. They're intelligently designed for compatibility with many applications, offer uncomplicated installations and service, and are backed by unmatched support.

ONE UNIT FOR INDOOR OR	LONG PVC VENT RUNS AND
OUTDOOR INSTALLATION*	FLEX VENT CAPABILITY
*Outdoor kit required	(Up to 50')
COMPACT, SPACE-	BEST-IN-CLASS
SAVING DESIGN	ENERGY EFFICIENCY <sup>1</sup>
CONTINUOUS HOT WATER (Built-in Recirculation Pump)	IKONIC IKONIC IMAL GAS AND LP APPLICATIONS (Gas conversion kit included)
INTEGRATED FULL-TEXT	RELIABLE
DIGITAL CONTROLS	TEMPERATURE CONTROL
(With EcoNet® capability)	(Can be adjusted for any household use)

# HOW A RHEEM<sup>®</sup> IKONIC<sup>™</sup> CONDENSING TANKLESS GAS WATER HEATER WORKS



# EASY TO INSTALL. EASY TO SERVICE. EASY TO SELL.



**Faster Servicing** Disassemble with a single Phillips screwdriver for

faster servicing

# 

Get service reminders to maintain optimal performance—customizable alert is based on water quality and maintenance frequency (set at 500, 750 or 1,000 hours)

Maintenance Notice Setting

#### Reduced Callbacks

Integrated full text display means no more DIP switches to adjust and confidence that the unit is up and running before you leave

## Built-in Recirculation Pump (SR models)

Helps save up to 12,000 gallons of water from being wasted down the drain annually



Combustion gases are used to heat the water in the secondary heat exchanger before exiting the water heater.



- A hot water faucet is opened, which starts the water flow.
- 1 The built-in recirculation pump (SR Models) cycles water through the water heater.
- 2 Cold water entering the unit passes through the flow sensor, which activates the ignitor (.4 GPM). The water then flows into the secondary heat exchanger, followed by the primary.
- 3 The ignitor in the unit sparks before gas is introduced.
- 4 The gas valve opens and sends gas to the burners to heat the water.
- Heat from the flame is transferred to the water in the primary heat exchanger. Any remaining heat is transferred to water in the secondary heat exchanger.
- 6 Hot water exits the water heater and travels to the open faucet. Once the faucet is closed, the flow sensor stops detecting the flow and the water heater goes to a ready state. Our exclusive Hot Start Programming<sup>™</sup> feature will minimize cold water bursts if the faucet is opened again within 5 minutes.

dels) r from that's over **\$1,000** in water costs over 15 years<sup>2</sup>

# SMALL IN SIZE. **BIG ON PERFORMANCE.**

**Super High Efficiency** Best-in-class 0.96 UEF1

**High-Altitude Capable** Up to 10,200 feet<sup>3</sup>

#### **Exclusive Hot Start Programming**<sup>™</sup>

No need for a buffer tank! Eliminates cold water bursts for continuous hot water even in stop and start situations.

## More Reliable Temperatures

Best-in-Class Turn Down Ratio (TDR)<sup>1</sup> among leading tankless brands means Rheem<sup>®</sup> IKONIC<sup>™</sup> can achieve tighter control over temperature output even during lower demand.

## **Extra Durability**

Dual stainless steel condensing heat exchanger with down-fire pre-mix burner is designed to last and backed by the industry's most comprehensive 15-year warranty (registration required)!


## **Enhanced Safety**

Exclusive Overheat Film Wrap feature is designed to shut down the system in the event that the heat exchanger overheats.

# Saves Money & Energy

that's **\$1,650** in energy costs over 15 years<sup>4</sup>

6100101000



# ENERGY EFFICIENT. **ENVIRONMENTALLY FRIENDLY.**

Shower, do the dishes, and wash the laundryall while reducing NOx emissions<sup>5</sup> up to 65% for Ultra Low NOx performance.

Reduces carbon footprint with up to a 36% reduction in energy usage.





# NOT JUST BETTER, **SMARTER**.

Built-in EcoNet<sup>®</sup> WiFi lets homeowners optimize Rheem<sup>®</sup> IKONIC<sup>™</sup> from their smart phone. Control temperature and recirculation modes and receive important information alerts like:

• Water leak detection and system shut off Mobile alerts for notifications / maintenance reminders<sup>6</sup> • Energy and water usage reports



# FITS IN MORE PLACES & TIGHT SPACES

# ROOM AIR INTAKE FOR GREATER FLEXIBILITY

#### **Install Where You Need To**

Rheem<sup>®</sup> IKONIC<sup>™</sup> provides maximum install flexibility with its compact size and industry-best 1/2" side to side clearance<sup>1</sup>

#### **Use In More Regions**

Rheem<sup>®</sup> IKONIC<sup>™</sup> is ready for more climates and landscapes with high altitude compatibility

#### Tank to Tankless Upgrades Made Easy

Longer vent runs, ability to use room air, ability to flex vent in existing B-vent and ability to run on a 1/2" gas line allow for a cleaner, faster and easier installation

### **Common Vent**

Can common vent two tankless units for fewer wall penetrations making it easier to install and offering more flexible options







#### Select from 3 settings:

- Timer Based (Performance or Energy Saver)
- Custom Schedule (operates in Performance mode during select times)

On-demand

Rheem<sup>®</sup> IKONIC<sup>™</sup> can be installed either with direct vent (outside air) or non-direct vent (room air) intake. Room air intake allows maximum installation flexibility in an open area like a basement or garage, as well as in smaller spaces like a a closet with full louvered door.

Room air volume must meet the National Fuel Gas Code, ANSI Z223.1 /NFPA 54. When minimum room air volume is not available, install direct venting. Consult with the product use and care manual for venting and air intake requirements.

# DESIGNED TO MAKE YOUR JOB EASIER

The quick hang sliding bracket system is designed to make single-person installations safe and simple. Just mount the hanging bracket to the wall, slide the unit on to align it and secure at top and bottom.



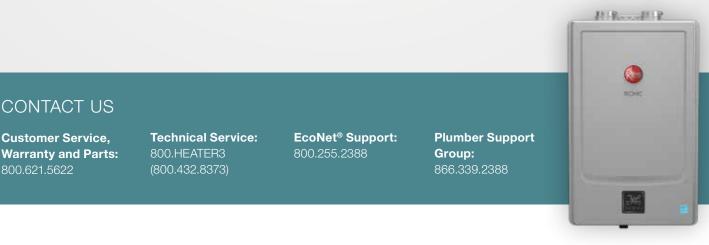
# HELP YOUR CUSTOMERS START SAVING TODAY

Learn more at **Rheem.com/Ikonic** or ask your local distributor



## Rheem<sup>®</sup> IKONIC<sup>™</sup> Specifications

Rheem Model Number		RTGH-SR10i	RTGH-SR11i
Gas Input Rate	MAX	180,000 BTU/h	199,900 BTU/h
	MIN	11,000 BTU/h	11,000 BTU/h
Uniform Energy Factor (UEF)		0.96	
Gallons Per Minute (GPM)	MAX (35°F)	10.1	11.2
	45°F Rise	7.9	8.8
	67°F Rise	5.3	5.9
Number of Bathrooms <sup>7</sup>		┿┿┿ <b>┚</b> -	* * * *
Temp. Range		85°F – 140°F	
Height		28 9/16"	
N	/idth	17 5/16"	
Depth		13 11/16"	
Weight		86 lbs.	
Temp. Setting from Factory		120°F	
Installation Type		Indoor (Outdoor Conversion Kit sold separately: RTGH-SX)	
Fuel Type		Compatible with Natural Gas and LP (ships NG with LP Conversion Kit included)	
Heat Exch	anger Material	Primary: Stainless Steel – Secondary: Stainless Steel	
Minimum A	ctivation Flow	0.4 GPM	
Minimum C	ontinuous Flow	0.26 GPM	
Maximu	um Altitude	10,200 ft.	
Ultra	Low NOx	Yes (SCAQMD compliant)	
Wa	irranty	15 Year Heat Exchanger (w/ registration) 12 Year Heat Exchanger (w/o registration) 5 Year Parts 1 Year Labor	



<sup>1</sup>Based on comparison of Rheem<sup>®</sup> IKONIC<sup>™</sup> S/SR models against similar models from leading tankless competitors. <sup>2</sup>Based on continuous built-in recirculation pump (SR Model only, S models compatible with external pump accessory) compared to average water loss of residential water piping. <sup>3</sup>Please refer to the Use & Care Manual for additional details and instructions. <sup>4</sup>Based on continuous built-in recirculation pump (SR Model only, S models compatible with external pump accessory) compared to average water loss of residential water piping. <sup>3</sup>Please refer to the Use & Care Manual for additional details and instructions. <sup>4</sup>Based on reduction in energy usage comparison of Rheem<sup>®</sup> IKONIC<sup>™</sup> S/SR models against standard residential sto-gallon tank type model with like fuel type, not to exceed 75,000 BTU. <sup>6</sup>WiFi broadband internet connection required. Download the EcoNet<sup>®</sup> App from the App Store<sup>®</sup> or Google Play<sup>®</sup> to set up your EcoNet Smart Thermostat. Receipt of notifications depend on home WiFi set up. Amazon, Alexa and all related logos are trademarks of Amazon.com, Inc. or its affiliates. <sup>7</sup>Based on simultaneous showers using 2.5 GPM flow rate pre-mixed with cold water line. Flow rates vary depending on temperature of incoming cold water and water heater set temperature. Refer to flow rate curves for accurate sizing.

©Rheem Manufacturing Company 2022. Unless indicated otherwise, trademarks are owned by Rheem Manufacturing Company and its affiliates. Use of trademarks and marketing claims have been approved by Rheem legal. In keeping with its policy of continuous progress & program improvement, Rheem reserves the right to make changes without notice.